COTT COF	RP /CN/										
Form 4											
February 27	7, 2007										
FORM	Л 4								OMB AP	PROVAL	
	UNITED	STATES			AND EXCH 1, D.C. 2054		GE CO	MMISSION	OMB Number:	3235-0287	
Check t if no lor	laer								Expires:	January 31,	
subject		MENT O	F CHAI	NGES IN BENEFICIAL OWNERSHIP OF				RSHIP OF	Estimated average 2005		
Section				SECURITIES					burden hours per		
Form 4 Form 5			Tantian (1(a) = f(a)	ha Canuitia	End	han an A	at af 1024	response	0.5	
obligati					he Securities		•	935 or Section			
may con	nunue.				t Company 2			55 of Section			
<i>See</i> Inst 1(b).	ruction	20(11)	or the L		t company i	1000	1 19 10				
(Print or Type	Responses)										
1 37 1		D *					_		(D		
BENNETT	Address of Reporting	Person_		8				5. Relationship of Reporting Person(s) to Issuer			
DENTEIT	JOIN		•								
								(Check	all applicable))	
(Last)	(First) (Middle)		of Earliest 7	Transaction			X Director	10%	Owner	
								Officer (give ti	er (give title Other (specify		
			02/20/2	2007			be	low)	below)		
(Street) 4. If A				Amendment, Date Original				6. Individual or Joint/Group Filing(Check			
			Filed(Mo	onth/Day/Yea	ar)		-	pplicable Line) K_ Form filed by On	e Reporting Per	son	
WESTMO	UNT, A8 H3Y 2Z	29						Form filed by Mo			
(City)	(State)	(Zip)	Tał	ole I - Non-	Derivative Sec	curitie	es Acquir	ed, Disposed of,	or Beneficiall	y Owned	
1.Title of	2. Transaction Date			3.	4. Securities A		red (A)	5. Amount of	6.	7. Nature of	
Security (Instr. 3)	(Month/Day/Year)	Execution any	Date, 1f	Transactio Code	onor Disposed o (Instr. 3, 4 and			Securities Beneficially	Ownership Form:	Indirect Beneficial	
(1150.5)		(Month/Da	ay/Year)	(Instr. 8)	(insu: 5, 1 un	u 3)		Owned	Direct (D)	Ownership	
								Following	or Indirect	(Instr. 4)	
						(A)		Reported Transaction(s)	(I) (Instr. 4)		
				Code V	Amount	or (D)	Price	(Instr. 3 and 4)			
~					7 thount	(D)	\$				
Common Shares	02/26/2007			А	1,044.577	А	14.44	7,322.885 (2)	D		
Silures							(1)				

Reminder: Report on a separate line for each class of securities beneficially owned directly or indirectly.

Persons who respond to the collection of information contained in this form are not required to respond unless the form displays a currently valid OMB control number.

 Table II - Derivative Securities Acquired, Disposed of, or Beneficially Owned

 (e.g., puts, calls, warrants, options, convertible securities)

1. Title of Derivative Security (Instr. 3)	2. Conversion or Exercise Price of Derivative Security	3. Transaction Date (Month/Day/Year)	3A. Deemed Execution Date, if any (Month/Day/Year)	4. Transactic Code (Instr. 8)	5. onNumber of Derivative Securities Acquired (A) or Disposed of (D) (Instr. 3, 4, and 5)		ate	Amount of		8. Price of Derivative Security (Instr. 5)	9. Nu Deriv Secu Bene Owno Follo Repo Trans (Instr
				Code V	(A) (D)	Date Exercisable	Expiration Date	Title	Amount or Number of Shares		

Reporting Owners

Reporting Owner Name / Address	Relationships					
1	Director	10% Owner	Officer	Other		
BENNETT JOHN 38 CHURCH HILL AVE WESTMOUNT, A8 H3Y 2Z9	Х					
Signatures						
Andrea Szanto, by power of attorney		02/27/2007				

<u>**</u>Signature of Reporting Person

Date

Explanation of Responses:

- * If the form is filed by more than one reporting person, *see* Instruction 4(b)(v).
- ** Intentional misstatements or omissions of facts constitute Federal Criminal Violations. See 18 U.S.C. 1001 and 15 U.S.C. 78ff(a).
- (1) The U.S. dollar price represents the conversion of (Cdn)\$16.75 to U.S. dollars on the transaction date.

Shares held in Reporting Person's name through a trust pursuant to the Share Plan for Non-Employee Directors. Reporting Person may only withdraw shares from the trust after ceasing to serve on the Board of Directors of the issuer. The reporting individual also has a

(2) only window shares from the dust and ceasing to serve on the board of Directors of the issuel. The reporting marvidual also has a balance of 10,000 Common Shares owned by Bennett Church Hill Capital Inc. ("BCHCI"). The reporting person is the sole shareholder of BCHCI.

Note: File three copies of this Form, one of which must be manually signed. If space is insufficient, *see* Instruction 6 for procedure. Potential persons who are to respond to the collection of information contained in this form are not required to respond unless the form displays a currently valid OMB number. ine; COLOR: #ffffff">Linked to the S&P 500® Index due July , 2016

Risk Factors

There are important differences between the securities and a conventional debt security. An investment in the securities involves significant risks, including those listed below. You should carefully review the more detailed explanation of risks relating to the securities in the "Risk Factors" sections beginning on page S-15 of the product supplement. We also urge you to consult with your investment, legal, accounting, tax, and other advisors before you invest in the securities.

- The securities are not conventional debt securities. You may lose some or a significant portion of your investment in the securities.
- The credit risk of The Royal Bank of Scotland plc and The Royal Bank of Scotland Group plc, and their credit ratings and credit spreads may adversely affect the value of the securities.
- Your return on the securities is entirely dependent on the performance of the Underlying Equity Index during each Observation Period.
- You may receive below-market Coupon Payments in respect of one or more Observation Periods.
- You may receive only a limited amount of Coupon Payments in respect of one or more Observation Periods.
- The return on your initial investment is limited to the annual Coupon Payments, which will never exceed the Maximum Annual Coupon.
- The Payment at Maturity will not exceed the Original Offering Price regardless of how well the Underlying Equity Index performs from the Initial Value to the Final Value.
- The Payment at Maturity will depend on the Final Value, which is determined only on a valuation date shortly before the maturity date, and will not depend on the performance of the Underlying Equity Index during any one or more individual Observation Periods.
- The securities may not be a suitable investment for you.
- •Although we are a bank, the securities are not bank deposits and are not insured or guaranteed by the Federal Deposit Insurance Corporation, the Deposit Insurance Fund or any other government agency.
- The securities will not be listed on any securities exchange and there may be little or no secondary market for the securities.
- The value of the securities prior to maturity will be influenced by many unpredictable factors, and may be less than the Original Offering Price.
- In the event that we or RBSG, as guarantor, exercise our option to redeem the securities, as described in the section of the product supplement entitled "Description of the Securities—Optional Tax Redemption," the amount of cash you will be entitled to receive upon redemption of the securities is uncertain.
- An increase in the level of the Underlying Equity Index may not increase the value of your securities.
- The value of your securities on the pricing date is less than the Original Offering Price due to the underwriting discount and our cost of hedging, both of which can be expected to be reflected in secondary market prices.
- •Hedging and trading activities by us or our affiliates may adversely affect your return on the securities and the value of the securities.
- The holding of securities by our affiliates and future sales by our affiliates could be in conflict with your interests.
- There may be potential conflicts of interest between security holders and the calculation agent or other of our affiliates.

- RBSSI and its affiliates may publish reports, express opinions or provide recommendations that are inconsistent with investing in or holding the securities. Any such reports, opinions or recommendations could affect the value of the Underlying Equity Index and therefore the value of the securities.
- The U.S. federal income tax consequences of an investment in the securities are unclear.
- An investment in the securities is not the same as a direct investment in the Underlying Equity Index or in the securities that comprise the Underlying Equity Index.
- Adjustments to the Underlying Equity Index could adversely affect the securities.
- We may engage in business with or involving one or more of the issuers of the securities comprising the Underlying Equity Index without regard to your interests.
- We do not control any issuer whose securities comprise the Underlying Equity Index and we are not responsible for any of their disclosure.



Investor Considerations

You may wish to consider an investment in the securities if:

- You anticipate that the level of the Underlying Equity Index will increase moderately from the Starting Annual Value to the Ending Annual Value during the Observation Periods.
- You accept that your investment may result in a loss, which could be significant, if the Final Value of the Underlying Equity Index is less than the Initial Value by an amount that exceeds the Buffer Amount.
- You accept that the return on the securities will not exceed the Maximum Annual Coupon during the term of the securities and that the Payment at Maturity will not exceed the Original Offering Price.
- You are willing to forgo market rates of interest on the securities such as fixed or floating rate interest paid on conventional interest bearing debt securities.
- You seek exposure to the performance of the Underlying Equity Index with no expectation of dividends or other benefits of owning the securities comprising the Underlying Equity Index.
- You are willing to accept that a trading market is not expected to develop for the securities and you understand that secondary market prices for the securities, if any, will be affected by various factors, including our actual and perceived creditworthiness.
 - You are able to and willing to hold the securities until maturity.
- You are willing to make an investment, the payments on which depend on the creditworthiness of RBS, as the issuer of the securities, and RBSG, as the guarantor of the issuer's obligations under the securities.

The securities may not be an appropriate investment for you if:

- You are not willing to be exposed to the performance of the Underlying Equity Index.
- You seek full principal protection or preservation of capital invested.
- You believe the level of the Underlying Equity Index will decrease from the Initial Value by an amount that exceeds the Buffer Amount, or that the level of the Underlying Equity Index will not increase sufficiently over the term of the securities to provide you with your desired return.
- You seek a return on your investment that will not be capped at the Maximum Annual Coupon and a Payment at Maturity that will not be limited to the Original Offering Price.

- You want to receive dividends or other distributions paid on the securities included in the Underlying Equity Index.
- You seek assurances that there will be a liquid market if and when you want to sell the securities prior to maturity.
- You are unwilling or are unable to assume the credit risk associated with RBS, as the issuer, and RBSG, as the guarantor of the issuer's obligations under the securities.



The Underlying Equity Index

We have derived all information contained in this pricing supplement regarding the S&P 500® Index, including, without limitation, its make-up, method of calculation and changes in its components, from publicly available information. Such information reflects the policies of, and is subject to change by, Standard & Poor's Financial Services, LLC ("S&P"). We make no representation or warranty as to the accuracy or completeness of such information. The S&P 500® Index was developed by S&P and is calculated, maintained and published by S&P. S&P has no obligation to continue to publish, and may discontinue the publication of, the S&P 500® Index.

The S&P 500® Index is reported by Bloomberg L.P. under the ticker symbol "SPX."

The S&P 500® Index is intended to provide a performance benchmark for the U.S. equity markets. The calculation of the level of the S&P 500® Index (discussed below in further detail) is based on the relative value of the aggregate Market Value (as defined below) of the common stocks of 500 companies (the "S&P Component Stocks") as of a particular time as compared to the aggregate average Market Value of the common stocks of 500 similar companies during the base period of the years 1941 through 1943. Historically, the "Market Value" of any S&P Component Stock was calculated as the product of the market price per share and the number of the then-outstanding shares of such S&P Component Stock. As discussed below, on March 21, 2005, S&P began to use a new methodology to calculate the Market Value of the S&P Component Stocks and on September 16, 2005, S&P completed its transition to the new calculation methodology. The 500 companies are not the 500 largest companies listed on the New York Stock Exchange (the "NYSE") and not all 500 companies are listed on such exchange. S&P chooses companies for inclusion in the S&P 500® Index with the objective of achieving a distribution by broad industry groupings that approximates the distribution of these groupings in the common stock population of the U.S. equity market. S&P may from time to time, in its sole discretion, add companies to, or delete companies from, the S&P 500® Index to achieve the objectives stated above. Relevant criteria employed by S&P include the viability of the particular company, the extent to which that company represents the industry group to which it is assigned, the extent to which the company's common stock is widely-held and the Market Value and trading activity of the common stock of that company.

On March 21, 2005, S&P began to calculate the S&P 500® Index based on a half float-adjusted formula, and on September 16, 2005, the S&P 500® Index became fully float-adjusted. S&P's criteria for selecting stocks for the S&P 500® Index was not changed by the shift to float adjustment. However, the adjustment affects each company's weight in the S&P 500® Index (i.e., its Market Value).

Under float adjustment, the share counts used in calculating the S&P 500® Index reflect only those shares that are available to investors, not all of a company's outstanding shares. S&P defines three groups of shareholders whose holdings are subject to float adjustment:

- •holdings by other publicly traded corporations, venture capital firms, private equity firms, strategic partners, or leveraged buyout groups;
- holdings by government entities, including all levels of government in the United States or foreign countries; and

•holdings by current or former officers and directors of the company, founders of the company or family trusts of officers, directors or founders, as well as holdings of trusts, foundations, pension funds, employee stock ownership plans, or other investment vehicles associated with and controlled by the company.

However, treasury stock, stock options, equity participation units, warrants, preferred stock, convertible stock and rights are not part of the float. In cases where holdings in a group exceed 10% of the outstanding shares of a company, the holdings of that group will be excluded from the float-adjusted count of shares to be used in the S&P 500® Index calculation. Mutual funds, investment advisory firms, pension funds or foundations not associated with the company and investment funds in insurance companies, shares that trust beneficiaries may buy or sell without difficulty or significant additional expense beyond typical brokerage fees, and, if a company has multiple classes of stock outstanding, shares in an unlisted or non-traded class if such shares are convertible by shareholders without undue delay and cost, are also part of the float. Shares held in a trust to allow investors in countries outside the country of domicile (e.g., ADRs, CDIs and Canadian exchangeable shares) are normally part of the float.

For each stock, an investable weight factor ("IWF") is calculated by dividing the available float shares, defined as the total shares outstanding less shares held in one or more of the three groups listed above where the group holdings exceed 10% of the outstanding shares, by the total shares outstanding. (On March 21, 2005, the S&P 500® Index moved halfway to float adjustment, meaning that if a stock has an IWF of 0.80, the IWF used to calculate the S&P 500® Index between March 21, 2005 and September 16, 2005 was 0.90. On September 16, 2005, S&P began to calculate the S&P 500® Index on a fully float-adjusted basis, meaning that if a stock has an IWF of 0.80, the IWF of 0.80, the IWF used to calculate the S&P 500® Index on a fully float-adjusted basis, meaning that if a stock has an IWF of 0.80, the IWF of 0.80, the IWF used to calculate the S&P 500® Index on and after September 16, 2005 is 0.80). The float-adjusted Index is calculated by dividing the sum of the IWF multiplied by both the price and the total shares outstanding for each stock by the Index Divisor. For companies with multiple classes of stock, S&P calculates the weighted average IWF for each stock using the proportion of the total company market capitalization of each share class as weights.

THE ROYAL BANK OF SCOTLAND PLC RBS Annual Reset Coupon Notes with Fixed Buffer Linked to the S&P 500® Index due July , 2016

As of the date of this pricing supplement, the S&P 500® Index is calculated using a base-weighted aggregate methodology: the level of the S&P 500® Index reflects the total Market Value of all 500 S&P Component Stocks relative to the S&P 500® Index's base period of 1941–43 (the "Base Period").

An indexed number is used to represent the results of this calculation in order to make the value easier to work with and track over time.

The actual total Market Value of the S&P Component Stocks during the Base Period has been set equal to an indexed value of 10. This is often indicated by the notation 1941–43=10. In practice, the daily calculation of the S&P 500® Index is computed by dividing the total Market Value of the S&P Component Stocks by a number called the Index Divisor. By itself, the Index Divisor is an arbitrary number. However, in the context of the calculation of the S&P 500® Index, it is the only link to the original Base Period level of the S&P 500® Index. The Index Divisor keeps the S&P 500® Index comparable over time and is the manipulation point for all adjustments to the S&P 500® Index ("Index Maintenance").

Index Maintenance includes monitoring and completing the adjustments for company additions and deletions, share changes, stock splits, stock dividends and stock price adjustments due to company restructurings or spin-offs.

To prevent the level of the S&P 500[®] Index from changing due to corporate actions, all corporate actions which affect the total Market Value of the S&P 500[®] Index require an Index Divisor adjustment. By adjusting the Index Divisor for the change in total Market Value, the level of the S&P 500[®] Index remains constant. This helps maintain the level of the S&P 500[®] Index as an accurate barometer of stock market performance and ensures that the movement of the S&P 500[®] Index does not reflect the corporate actions of individual companies in the S&P 500[®] Index. All Index Divisor adjustments are made after the close of trading and after the calculation of the closing level of the S&P 500[®] Index. Some corporate actions, such as stock splits and stock dividends, require simple changes in the common shares outstanding and the stock prices of the companies in the S&P 500[®] Index and do not require Index Divisor adjustments.

The table below summarizes the types of Index Maintenance adjustments and indicates whether or not an Index Divisor adjustment is required.

		Divisor
Type of Corporate Action	Comments	Adjustment
Company added/ deleted	Net change in market value determines divisor adjustment.	Yes
Change in shares outstanding	Any combination of secondary issuance, share repurchase or	Yes
	buy back – share counts revised to reflect change.	
Stock split	Share count revised to reflect new count. Divisor adjustment	No
	is not required since the share count and price changes are	
	offsetting.	
Spin-off	If the spun-off company is not being added to the index, the	Yes
	divisor adjustment reflects the decline in index market value	
	(i.e., the value of the spun-off unit).	

Spin-off	Spun-off company added to the index, no company removed from index.	No
Spin-off	Spun-off company added to the index, another company removed to keep number of names fixed. Divisor adjustment reflects deletion.	Yes
Change in IWF due to a corporate action or a purchase or sale by an inside holder.	Increasing (decreasing) the IWF increases (decreases) the total market value of the index. The divisor change reflects the change in market value caused by the change to an IWF.	Yes
Special dividend	When a company pays a special dividend the share price is assumed to drop by the amount of the dividend; the divisor adjustment reflects this drop in index market value.	Yes
Rights offering	Each shareholder receives the right to buy a proportional number of additional shares at a set (often discounted) price. The calculation assumes that the offering is fully subscribed. Divisor adjustment reflects increase in market cap measured as the shares issued multiplied by the price paid.	Yes

Stock splits and stock dividends do not affect the Index Divisor, because following a split or dividend, both the stock price and number of shares outstanding are adjusted by S&P so that there is no change in the Market Value of the S&P Component Stock. All stock split and dividend adjustments are made after the close of trading on the day before the ex-date.

THE ROYAL BANK OF SCOTLAND PLC RBS Annual Reset Coupon Notes with Fixed Buffer Linked to the S&P 500® Index due July , 2016

Each of the corporate events exemplified in the table requiring an adjustment to the Index Divisor has the effect of altering the Market Value of the S&P Component Stock and consequently of altering the aggregate Market Value of the S&P Component Stocks (the "Post-Event Aggregate Market Value"). In order that the level of the S&P 500® Index (the "Pre-Event Index Value") not be affected by the altered Market Value (whether increase or decrease) of the affected Component Stock, a new Index Divisor ("New Divisor") is derived as follows:

A large part of the Index Maintenance process involves tracking the changes in the number of shares outstanding of each of the S&P 500® Index companies. Four times a year, on a Friday close to the end of each calendar quarter, the share totals of companies in the S&P 500® Index are updated as required by any changes in the number of shares outstanding. After the totals are updated, the Index Divisor is adjusted to compensate for the net change in the total Market Value of the S&P 500® Index. In addition, any changes over 5% in the current common shares outstanding for the S&P 500® Index companies are carefully reviewed on a weekly basis, and when appropriate, an immediate adjustment is made to the Index Divisor.

License Agreement

S&P has entered into a non-transferable, non-exclusive license agreement granting us and certain of our affiliated or subsidiary companies, in exchange for a fee, the right to use the S&P 500® Index, which is owned and published by S&P, in connection with certain securities, including the securities.

The license agreement between S&P and us provides that the following language must be set forth in this pricing supplement:

The securities are not sponsored, endorsed, sold or promoted by Standard & Poor's Financial Services, LLC. S&P makes no representation or warranty, express or implied, to the owners of the securities or any member of the public regarding the advisability of investing in securities generally or in the securities particularly or the ability of the S&P 500® Index to track general stock market performance. S&P's only relationship to us is the licensing of certain trademarks and trade names of S&P and of the S&P 500® Index which is determined, composed and calculated by S&P without regard to us or the securities. S&P has no obligation to take our needs or the needs of the owners of the securities into consideration in determining, composing or calculating the S&P 500® Index. S&P is not responsible for and has not participated in the determination of the prices and amount of the securities or the timing of the issuance or sale of the securities or in the determination or calculation of the equation by which the securities are to be converted into cash. S&P has no obligation or liability in connection with the administration, marketing or trading of the securities.

NEITHER S&P NOR ITS AFFILIATES GUARANTEE THE ADEQUACY, ACCURACY, TIMELINESS OR COMPLETENESS OF THE S&P 500® INDEX OR ANY DATA INCLUDED THEREIN OR ANY COMMUNICATIONS, INCLUDING BUT NOT LIMITED TO, ORAL OR WRITTEN COMMUNICATIONS (INCLUDING ELECTRONIC COMMUNICATIONS) WITH RESPECT THERETO. S&P AND ITS AFFILIATES SHALL NOT BE SUBJECT TO ANY DAMAGES OR LIABILITY FOR ANY ERRORS, OMISSIONS OR DELAYS THEREIN. S&P MAKES NO EXPRESS OR IMPLIED WARRANTIES, AND EXPRESSLY

DISCLAIMS ALL WARRANTIES OF MERCHANTABILITY OR FITNESS FOR A PARTICULAR PURPOSE OR USE WITH RESPECT TO THE MARKS, THE S&P 500® INDEX OR ANY DATA INCLUDED THEREIN. WITHOUT LIMITING ANY OF THE FOREGOING, IN NO EVENT WHATSOEVER SHALL S&P OR ITS AFFILIATES BE LIABLE FOR ANY INDIRECT, SPECIAL, INCIDENTAL, PUNITIVE OR CONSEQUENTIAL DAMAGES, INCLUDING BUT NOT LIMITED TO, LOSS OF PROFITS, TRADING LOSSES, LOST TIME OR GOODWILL, EVEN IF THEY HAVE BEEN ADVISED OF THE POSSIBILITY OF SUCH DAMAGES, WHETHER IN CONTRACT, TORT, STRICT LIABILITY OR OTHERWISE.

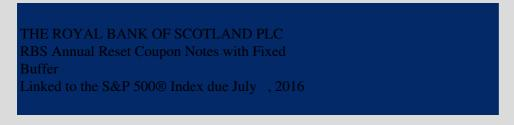
"Standard & Poor's", "S&P", "S&P 500", "Standard & Poor's 500", and "500" are trademarks of Standard & Poor's and have licensed for use by us.

THE ROYAL BANK OF SCOTLAND PLC RBS Annual Reset Coupon Notes with Fixed Buffer Linked to the S&P 500® Index due July , 2016

HISTORICAL INFORMATION

The following chart sets forth the daily historical performance of the S&P 500® Index in the period from June 23, 2006 through June 23, 2011. The closing level of the S&P 500® Index on June 23, 2011 was 1283.50. We obtained the closing levels below from Bloomberg, without independent verification. We make no representation or warranty as to the accuracy or completeness of the information obtained from Bloomberg.

These historical values for the S&P 500® Index are not indicative of the future performance of the S&P 500® Index or what the value of the securities will be. Any historical upward or downward trend in the value of the S&P 500® Index during any period set forth below is not an indication that the S&P 500® Index is more or less likely to increase or decrease at any time during the term of the securities. You cannot predict the future performance of the securities or the S&P 500® Index based on the historical performance of the S&P 500® Index. Neither we nor RBSG can guarantee that the value of the S&P 500® Index will increase.



Summary Tax Consequences

You should review carefully the section in the accompanying product supplement entitled "U.S. Federal Income Tax Consequences." Although the tax consequences of an investment in the securities are uncertain, we believe it is reasonable to treat the securities for U.S. federal income tax purposes as prepaid financial contracts, with associated Coupon Payments by us to you. Under this treatment:

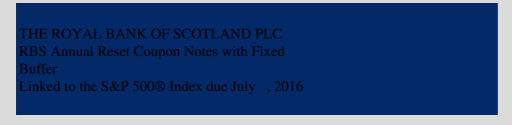
- we will treat Coupon Payments as ordinary income to you when received or accrued, in accordance with your method of accounting for U.S. federal income tax purposes;
 - we will treat Coupon Payments to non-U.S. holders as subject to withholding tax; and
- upon a sale, exchange or retirement of the securities, your gain or loss generally should be capital gain or loss (although the treatment of any sales proceeds attributable to any accrued but unpaid Coupon Payment is unclear) and should be long-term capital gain or loss if you have held the securities for more than one year.

If, however, the Internal Revenue Service (the "IRS") were successful in asserting an alternative treatment for the securities, the tax consequences of ownership and disposition of the securities might be affected materially and adversely. We do not plan to request a ruling from the IRS, and the IRS or a court might not agree with the tax treatment described in this pricing supplement and the accompanying product supplement.

In 2007, Treasury and the IRS released a notice requesting comments on various issues regarding the U.S. federal income tax treatment of "prepaid forward contracts" and similar instruments, which may include the securities. The notice focuses in particular on whether to require holders of these instruments to accrue income over the term of their investment. It also asks for comments on a number of related topics, including the character of income or loss with respect to these instruments; the relevance of factors such as the nature of the underlying property to which the instruments are linked; the degree, if any, to which income (including any mandated accruals) realized by non-U.S. persons should be subject to withholding tax; and whether these instruments are or should be subject to the "constructive ownership" regime, which very generally can operate to recharacterize certain long-term capital gain as ordinary income and impose an interest charge. While the notice requests comments on appropriate transition rules and effective dates, any Treasury regulations or other guidance promulgated after consideration of these issues could materially and adversely affect the tax consequences of an investment in the securities, possibly with retroactive effect.

For a discussion of U.K. tax considerations relating to the securities, you should refer to the section in the accompanying product supplement entitled "Taxation in the United Kingdom."

We do not provide any advice on tax matters. You should consult your tax adviser regarding the U.S. federal tax consequences of an investment in the securities (including possible alternative treatments and the issues presented by the 2007 notice), as well as tax consequences arising under the laws of any state, local or non-U.S. taxing jurisdiction.



Supplemental Plan of Distribution (Conflicts of Interest)

We have appointed RBS Securities Inc. ("RBSSI") as our selling agent for this offering. RBSSI will purchase these securities as principal for its own account at the discount set forth on the cover of this pricing supplement. RBSSI has informed us that, as part of its distribution of the securities, it intends to reoffer the securities to other dealers who will sell the securities. Each such dealer engaged by RBSSI, or further engaged by a dealer to whom RBSSI reoffers the securities, will purchase the securities at an agreed concession, not in excess of the discount that RBSSI will receive from us. RBSSI has informed us that such concessions may vary from dealer to dealer and that not all dealers will purchase or repurchase the securities at the same concession. You can find a general description of the commission rates payable to the selling agents under "Plan of Distribution (Conflicts of Interest)" in the accompanying product supplement.

RBSSI is an affiliate of ours and RBSG. RBSSI will conduct this offering in compliance with the requirements of Rule 5121 of the Financial Industry Regulatory Authority, Inc., which is commonly referred to as FINRA, regarding a FINRA member firm's distribution of the securities of an affiliate. Following the initial distribution of any of these securities, RBSSI may offer and sell those securities in the course of its business as a broker-dealer. RBSSI may act as principal or selling agent in those transactions and will make any sales at varying prices related to prevailing market prices at the time of sale or otherwise. RBSSI may use this pricing supplement and the accompanying prospectus and product supplement, in connection with any of those transactions. RBSSI is not obligated to make a market in any of these securities and may discontinue any market-making activities at any time without notice.

We and our affiliates, including RBSSI, may enter into one or more hedging transactions in connection with this offering of securities. See "Use of Proceeds; Hedging" in the accompanying product supplement.

To the extent the total aggregate amount of the securities being offered by this pricing supplement is not purchased by investors in the offering, one or more of our affiliates has agreed to purchase the unsold portion, which may constitute up to 15% of the total aggregate amount of the securities, and to hold such securities initially for its own investment purposes. See "The holding of securities by our affiliates and future sales by our affiliates could be in conflict with your interests" under the heading "Risk Factors" and "Plan of Distribution (Conflicts of Interest)" in the accompanying product supplement.

Clearance and Settlement

We may deliver the securities against payment therefor on a date that is greater than three business days following the pricing date. Under Rule 15c6-1 of the Exchange Act, trades in the secondary market generally are required to settle in three business days, unless the parties to any such trade expressly agree to otherwise. Accordingly, if the initial settlement of the securities occurs more than three business days from the pricing date, purchasers who wish to trade the securities more than three business days prior to the original issue date of the securities will be required to specify alternative arrangements to prevent a failed settlement.



Where You Can Find More Information

RBS has filed a registration statement (including a prospectus) with the Securities and Exchange Commission, or SEC, for the offering to which this pricing supplement relates. Before you invest, you should read the prospectus in that registration statement and other documents, including the applicable product supplement, related to this offering that RBS has filed with the SEC for more complete information about RBS and the offering of the securities.

You may get these documents without cost by visiting EDGAR on the SEC website at www.sec.gov. Alternatively, RBS, any underwriter or any dealer participating in this offering will arrange to send you the prospectus and product supplement if you request by calling toll free (866) 747-4332.

You should read this pricing supplement together with the prospectus dated May 18, 2010, and the more detailed information contained in the product supplement dated June 8, 2011. This pricing supplement, together with the documents listed below, contains the terms of the securities and supersedes all other prior or contemporaneous oral statements as well as any other written materials including preliminary or indicative pricing terms, correspondence, trade ideas, structures for implementation, sample structures, fact sheets, brochures or other educational materials of ours. You should carefully consider, among other things, the matters set forth in "Risk Factors" in the accompanying product supplement, as the securities involve risks not associated with conventional debt securities. We urge you to consult your investment, legal, tax, accounting and other advisors before you invest in the securities.

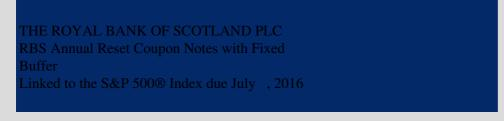
You may access these documents on the SEC website at www.sec.gov as follows (or if such address has changed, by reviewing our filings for the relevant date on the SEC website):

- Product Prospectus Supplement No. PRCN-1 dated June 8, 2011: <u>http://www.sec.gov/Archives/edgar/data/729153/000095010311002240/dp22972_424b5.htm</u>
- Prospectus dated May 18, 2010: <u>http://www.sec.gov/Archives/edgar/data/729153/000095010310001492/dp17682_424b2.htm</u>

Our Central Index Key, or CIK, on the SEC website is 729153. Unless otherwise indicated or unless the context requires otherwise, all references in this document to "we," "us" and "our" or similar references are to The Royal Bank of Scotland plc.

The securities are our unsecured and unsubordinated obligations issued as part of our RBS NotesSM program and guaranteed by RBSG. RBS NotesSM is a service mark of The Royal Bank of Scotland N.V., one of our affiliates.

We reserve the right to withdraw, cancel or modify any offering of the securities and to reject orders in whole or in part prior to their issuance.



Four Categories of RBS Investor Products

RBS Investor Products is the brand name for RBS's securities offerings that provide market-driven investment solutions across different asset classes and investor risk profiles to help meet your portfolio needs. RBS Investor Products are divided into four broad categories depending on the level of risk to your principal invested at maturity: Protection, Fixed Buffer, Contingent Buffer and Full Exposure. These broad categories are intended to help you to first understand the degree of your principal at risk at maturity, before you consider the upside potential of RBS Investor Products. The following description is only an overview of the four categories of RBS Investor Products, and does not represent any particular security nor guarantee performance. All payments due on RBS Investor Products are subject to the credit risk of RBS, as the issuer, and RBSG, as the guarantor of the issuer's obligations under the securities.

Protection investments provide for full or partial protection on your invested principal at maturity against downside market movements, subject to the creditworthiness of the issuer and the guarantor. These securities are designed for investors who place a priority on the preservation of principal at maturity, while potentially offering better returns than traditional fixed income investments. These securities tend to have a longer term than securities that do not offer protection, and principal invested is not protected prior to maturity.

Fixed Buffer investments provide a modest buffer at maturity against downside market movements. These securities are designed for investors who seek potential growth or income, and who also seek some cushion against modest market declines up to a specified buffer. You are exposed to the full market decline in the underlying asset beyond the specified buffer, and you can lose some or a substantial portion of your investment.

Contingent Buffer investments provide some protection against downside market movements only if the underlying asset does not fall to or below a specified level during the term of the securities. If the underlying asset falls to or below this specified level, you are exposed to the full market decline in the underlying asset at maturity without any cushion against downside market movements. These investments are for more aggressive investors who can tolerate full downside risk but find the contingent buffer to be an appealing form of tactical cushion. You can lose some or all of your investment.

Full Exposure investments expose investors to full downside risk to any decline in the underlying asset. These investments are meant for investors who are willing to take full market risk in return for either enhanced appreciation or access to a unique underlying asset or strategy. You can lose some or all of your investment.

RBS Investor Products can provide access to a range of asset classes and risk and potential return profiles. These investments can play an important role as a portion of a diversified investment portfolio. In assessing the potential return of any RBS Investor Product, you should understand that these securities involve significant investment risks, and you should carefully review the applicable pricing supplement, product supplement and prospectus before investing.